MRXBOX95-WH1-AE & MRXBOX95AB-WH1-AE

Both the MRXBOX95-WH1-AE and MRXBOX95AB-WH1-AE are designed to provide optimised balanced (supply and extract) mechanical ventilation heat recovery, all whilst being encased within our latest Acoustic Enclosure.

Tempered air is delivered into 'living areas' whilst extracting moisture laden air from 'wet areas', creating comfortable and well ventilated homes. The unit has the facility to commission the supply and extract fans independently on both minimum and maximum speeds, and the heat exchange block can recover up to 95% of the normally wasted heat that has been extracted from 'wet rooms'. The "AE" element of the above product code relates to our new Q-Aire Acoustic Enclosure, designed specifically for our MRXBOX range of heat recovery units. This new unit incorporates an acoustic surrounding to your MVHR unit and flexible duct connectors, significantly decreasing noise and vibration output.

Please note both of these units are available in Opposite Handed format. EU Energy rating A+ as per EU regulation No1254/2014. Please contact our Sales Team for further details.



Typical Installation



Limited ceiling voids in modern apartments and complex duct arrangements coupled with increased airflow demands placed on MVHR systems in an effort to reduce the risk of overheating lead to higher system resistances and running speeds.

Restrictions on utility cupboard space, practical and financial limitations frequently prevent the construction of acoustic cupboards, whilst modern light-weight wall construction methods offer little mass to absorb unit noise and vibration. This can often result in the transfer of low frequency noise and vibration into adjacent living and sleeping areas.

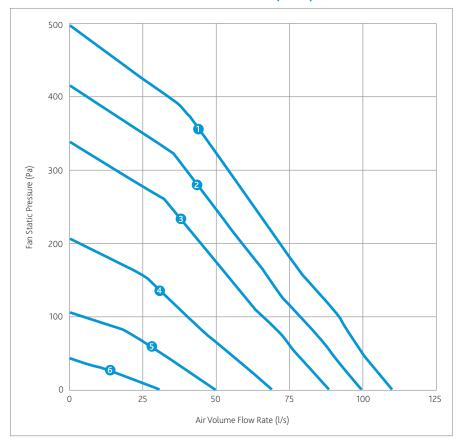
These factors leave designers at risk of exceeding the stringent noise requirements specified in Part F of the building regulations and further defined by CIBSE.

By integrating the MVHR unit and flexible connections within an enclosure and supporting the internals on anti-vibration mounts, noise and vibration are isolated.





Performance - MRBOX95(AB)-WH1-AE



CODE DESCRIPTION



1. Multi-room supply and extract heat recovery

- 2. Product range
- 3. Efficiency
- 4. Wall/cupboard application
- 5. High Duty Model 1
- 6. Acoustic enclosure of MVHR unit

MRXBOX95AB-WH1-AE

- 1. Multi-room supply and extract heat recovery
- 2. Product range
- 3. Efficiency
- 4. Automatic Summer Bypass
- 5. Wall/cupboard application
- 6. High Duty Model 1
- 7. Acoustic enclosure of MVHR unit

	Maximum power consumption	Frequency/Hz	63	125	250	500	1K	2К	4K	8K	dBA @3m
Curve	W		Sound Power Levels dB re 1pW								
1	150	Open Inlet	48	51	58	49	47	39	25	16	
		Open Outlet	56	63	67	67	62	60	50	41	
		Breakout	54	59	51	38	20	18	<16	<16	28
2	114	Open Inlet	48	50	57	48	45	37	23	16	
		Open Outlet	56	62	66	66	60	58	48	39	
		Breakout	54	58	50	37	18	16	<16	<16	27
3	75	Open Inlet	47	50	56	46	43	35	21	16	
		Open Outlet	55	62	65	64	58	56	46	37	
		Breakout	53	58	49	35	16	<16	<16	<16	27
4	36	Open Inlet	46	48	53	43	37	29	16	16	
		Open Outlet	54	60	62	61	52	50	40	31	
		Breakout	52	56	46	32	<16	<16	<16	<16	25
5	14	Open Inlet	44	45	50	38	30	22	16	16	
		Open Outlet	52	57	59	56	45	43	33	24	
		Breakout	50	53	43	27	<16	<16	<16	<16	22
6	8	Open Inlet	41	42	44	30	19	16	16	16	
		Open Outlet	49	54	53	48	34	32	22	16	
		Breakout	47	50	37	19	<16	<16	<16	<16	18
WH1 Sou	und Data with AE & DB fi	itted									dBA @3m
1	150	Open Inlet	48	44	53	44	40	30	19	<16	
		Open Outlet	52	58	61	57	53	50	43	28	
		Breakout	54	59	51	38	20	18	<16	<16	28

Electrical & Sound

The maximum power consumption shown above (Watts) is consumed on units running continuously, not taking into account any heat recovery saving and based on SAP Appendix Q testing. The breakout case-radiated dBA values are given for Hemispherical free field radiation at 3m – to obtain the spherical radiated data, subtract 3dBA.



Sap Appendix Q Test Results

Product Code	М	RXBOX95AB-WH1-	AE	MRXBOX95-WH1-AE			
SAP Identifier		MRXBOX95AB-WH	1	MRXBOX95-WH1			
Application	Specific Fan Power (W/l/s)	Heat Exchange Efficiency	Energy Saving Trust Best Practice Compliant	Specific Fan Power (W/l/s)	Heat Exchange Efficiency	Energy Saving Trust Best Practice Compliant	
Kitchen + 1 Wet Room	0.52	88%	Yes	0.42	91%	Yes	
Kitchen + 2 Wet Room	0.56	88%	Yes	0.50	91%	Yes	
Kitchen + 3 Wet Room	0.67	88%	Yes	0.61	89%	Yes	
Kitchen + 4 Wet Room	0.78	86%	Yes	0.75	88%	Yes	
Kitchen + 5 Wet Room	0.95	86%	Yes	0.90	87%	Yes	
Kitchen + 6 Wet Room	1.16	85%	Yes	1.05	85%	Yes	
Kitchen + 7 Wet Room	1.40	85%	Yes	_	_	Yes	

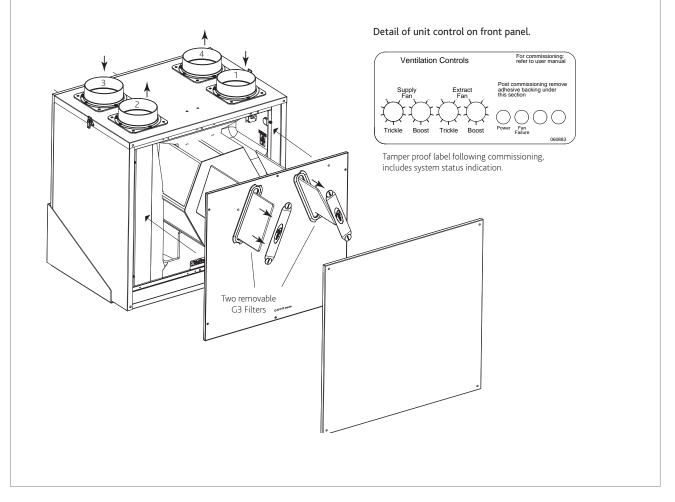
General Arrangement

STANDARD UNIT SPIGOT LOCATION & DUCTING REFERENCES

- Spigot 1. 150mm dia. = Extract air from dwelling
- Spigot 2. 150mm dia. = Exhaust air to outside
- Spigot 3. 150mm dia. = Intake air from outside Spigot 4. 150mm dia. = Supply air to property

OPPOSITE HANDED UNIT SPIGOT LOCATION & DUCTING REFERENCES

Spigot 1. 150mm dia. = Intake air from outside Spigot 2. 150mm dia. = Supply air to property Spigot 3. 150mm dia. = Extract air from dwelling Spigot 4. 150mm dia. = Exhaust air to outside

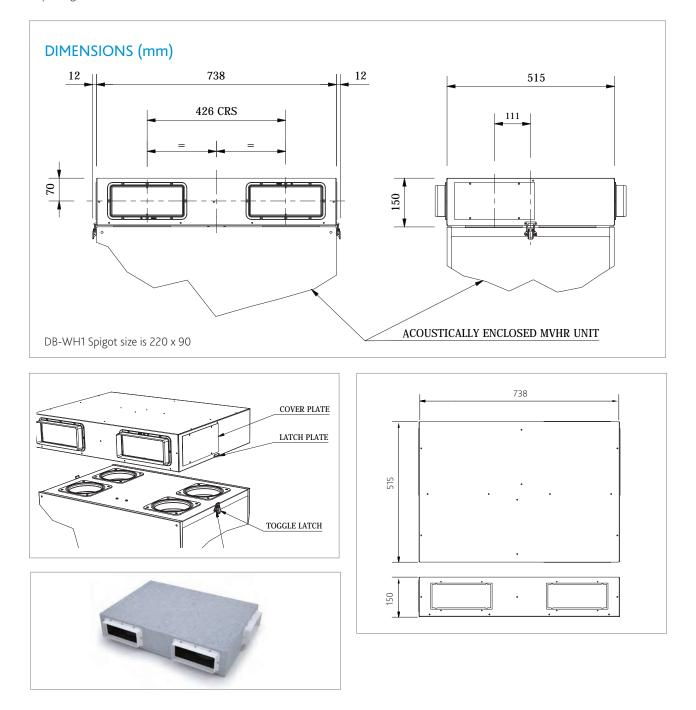


Ancillaries

Distribution Box

The DB-WH1 is fitted on top of the MRXBOX95(AB)-WH1-AE before installation and offers a neat arrangement by directly distributing the initial ducting. It further benefits this MVHR system by reducing any in-line noise breakout, therefore improving this acoustic solution.

*For the DB-WH1 acoustic data please refer to the bottom 3 lines of the table found on pg 25.







Humidity Sensor

A low voltage sensor which activates the MVHR system when the relative humidity level exceeds a set point. The MRXBOX95-HUM incorporates an overrun timer and allows the user to manually adjust the relative humidity set point.



AUTOUR

tilltum

Remote Fail Indicator

The MRXBOX95-RFI flashes warning light when fan failure occurs. This remote device will ensure you are always aware of the status of the system.

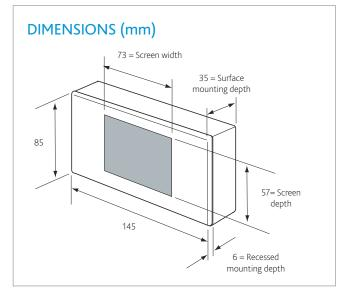
MRXBOX95-PIR (passive infra-red)

A low voltage sensor, detects movement and activates system. Incorporates overrun timer and timer adjustments.



LCD Touchscreen Controller

Simple, intuitive and discreet the Nuaire LCD control- MRXBOX-VSC – puts you in total control of your MVHR system. With a wide range of functions and settings, no other product gives you the freedom to tailor performance whilst saving energy.





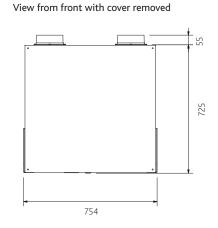


Technical - MRBOX95(AB)-WH1-AE

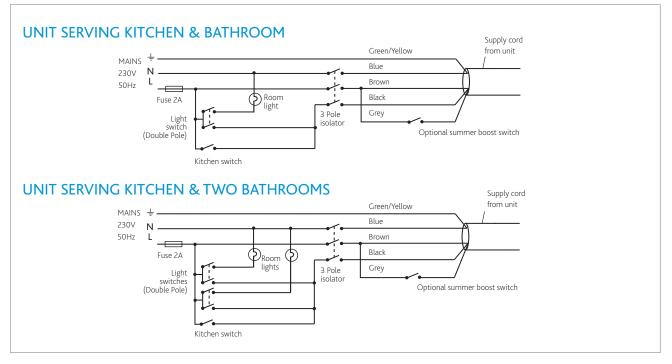
DIMENSIONS (mm)

Weight - 56kg





Wiring - MRBOX95(AB)-WH1-AE



Electrical Details

Please note: the electrical connection of the unit must be carried out by a qualified electrician.

The unit is supplied with a flexible cord for connection to the mains supply.

NOTE: This unit must be earthed.

The mains power supply cable should be connected to a fixed wiring installation, via a fused isolator, in accordance with current IEE wiring regulations.

ELECTRICAL DETAILS: MRXBOX95-WH1-AE			
Voltage:	230V 1ph 50Hz		
Consumption:	WH1 - 1.3 Amp		
Fuse rating:	3 Amp		

Consultants Specification

TECHNICAL DATA

Fan Codes: MRXBOX95AB-WH1-AE / MRXBOX95-WH1-AE / MRXBOX95AB-WH1-AE-OH / MRXBOX95-WH1-AE-OH

Acoustically Enclosed Wall Mounted Multi-room Heat Recovery unit.

SPECIFICATION

The unit shall be fully insulated providing excellent thermal and acoustic characteristics and shall be complete with a multi plate counter flow high efficiency heat exchanger block, with a thermal efficiency of up to 95%. The heat exchanger shall be protected by G3 grade filters on fresh air inlet and system extract. The heat exchanger and filters shall be accessible via the front access panel, enabling quick and easy maintenance.

The unit shall have low energy, high efficiency EC fan/motor assemblies with sealed for life bearings, the impellers shall be backward curved centrifugal type. The motors shall be suitable of an ambient temperature of 40°C.

The unit shall be supplied complete with a condensate drip tray and 21.5mm drain connection.

The unit shall be suitable for 150mm diameter circular ducting.

The breakout noise level and power requirements shall be as detailed by the unit manufacturer and in accordance with the ventilation equipment schedule.

Units shall be one of MRXBOX95AB-WH1-AE, MRXBOX95-WH1-AE, MRXBOX95AB-WH1-AE-OH, MRXBOX95-WH1-AE-OH as manufactured by Nuaire.

The unit shall be provided within a white pre-painted or coated steel acoustic enclosure lined with a minimum of 20mm class '0' acoustic foam insulation to reduce breakout noise.

Flexible duct connections shall be within the enclosure, pre-fitted between the MVHR unit and the connection spigots on the top face of the enclosure. (Removing the need for flexible duct connectors outside of the unit which may cause breakout).

The MVHR unit shall be retained within the enclosure on a metal tray supported on turret type anti-vibration mounts of suitable deflection to ensure that vibration is not transmitted to the supporting structure.

All operational components of the MVHR unit shall be accessible via the front panel of the enclosure. The enclosure shall be supported on 3mm (minimum) prefabricated steel cantilever wall brackets or other suitable fabricated steel supporting frame.

The unit shall be offered with a 5 year warranty.

The unit complies with EU regulations No.1253/2014 and No.1254/2014.

OPERATION

The supply and extract ventilation unit shall be positioned as indicated on the drawings and shall be in accordance with the particular fan schedule in the specification. This unit is also available in Opposite Hand formatting. extracted from the wet areas e.g. bathroom, en-suite, w.c, kitchen, utility rooms, etc. The supply air shall be pre-heated by the warm extract air via the integrated counter-flow heat exchanger element. The extracted air shall also be filtered before it reaches the heat exchanger block.

The ventilation unit shall vary its speed and therefore the ventilation rate, as it receives signals from the switched live signal from light/ remote switches or any ancillary sensors. When signals are received, the fan shall alter its speed to adjustable, normal and boost rates.

The unit shall have the facility to commission the supply and extract fans independently on minimum speed (continuous background ventilation), and boost speed, via inbuilt minimum and maximum speed adjustment. The fans shall have infinitely variable speed control.

INTEGRAL AUTOMATIC SUMMER BYPASS (MRXBOX95AB-WH1-AE & MRXBOX95AB-WH1-AE-OH only)

Including Automatic SUMMER BYPASS where intake and return air temperatures shall be measured so that supply air temperatures can be maximised during winter months and minimised as external ambient temperature rises. The Summer Bypass damper shall be opened by a wax actuator. Supply and Extract air shall be filtered irrespective of the bypass setting (open or closed).

Integral Humidity Sensor

The integral humidity sensor incorporated within the extract fan chamber will automatically boost both the extract and supply fan, to the commissioned boost speed, when the humidity level exceeds that set by the front panel mounted adjustment potentiometer.

CONTROL OPTIONS

All versions shall have the following functions integrally mounted within the fan unit on a purpose made PCB, all such components prewired and factory fitted by the manufacturer:

- Independent control of background supply and extract flow rates.
- Independent control of boost speed supply and extract flow rates.
- Integral fan failure indication.
- Integral S/L terminal for boost from remote switch, e.g. light switch, kitchen boost switch.
- Integral heat exchanger frost protection.
- Discreet daily run monitor.
- Integral humidistat.

OPTIONAL CONTROLS

MRXBOX95-RFI Remote fail indicator. (or Volt Free contacts to allow failure indication to BMS).

MRXBOX95-PIR (Passive Infra Red)

A low voltage sensor which detects movement and activates system. Incorporates overrun timer and timer adjustments.

MRBOX95-HUM

A low voltage sensor which activates the system when the relative humidity level is above a set point. Incorporates overrun timer and relative humidity set-point level adjustment.

MRXBOX-VSC

An LCD controller for MVHR system with a 3.2" touch screen display. Can be surface or semi-recess mounted.

The combined supply and extract with heat recovery unit, shall supply filtered fresh air to each of the habitable rooms and vitiated air shall be